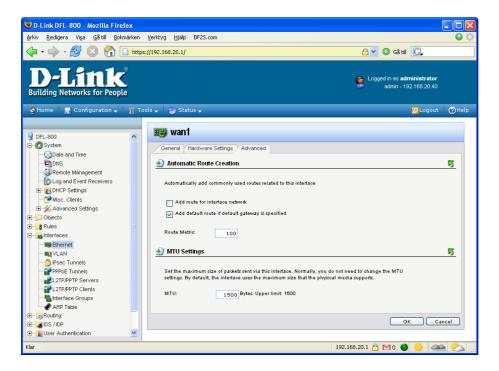
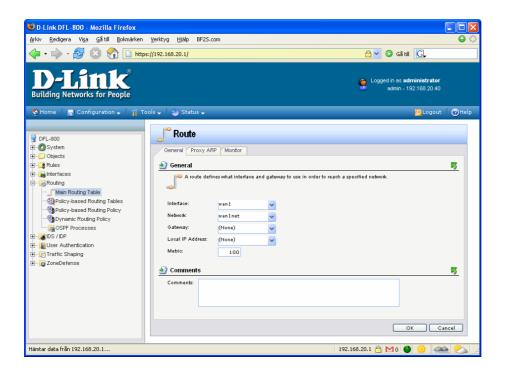


How to publish public IP via proxy arp

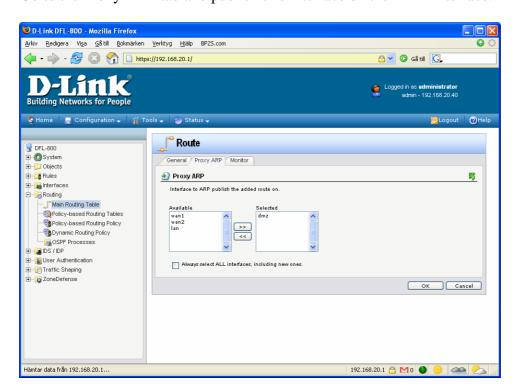
To achieve this you will need to edit your wan1 interface and remove Add route for interface network under the Advanced tab.



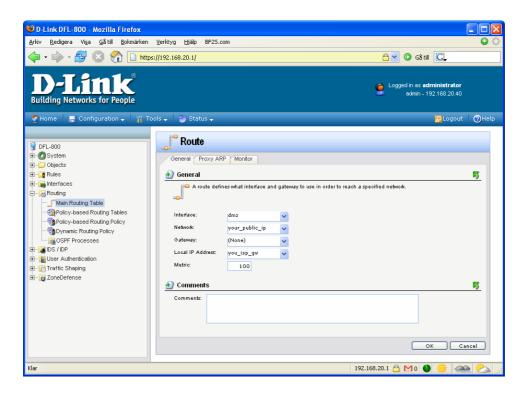
Now you need to go to Routing -> Main Routing table and add the interface route manually.



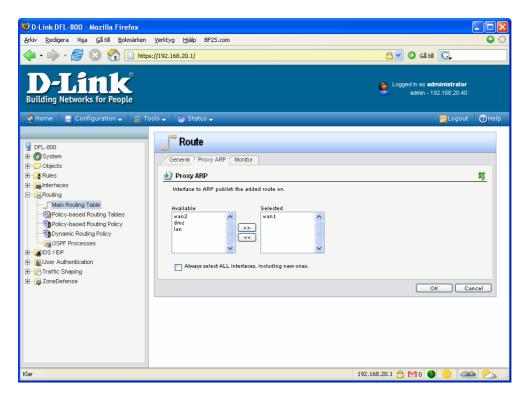
Go to the Proxy ARP tab and publish this interface on the DMZ interface.



Now we need to add a new route for the public ip we want to publish on the wan1 interface.



Go to the Proxy ARP tab and publish this interface on the wan1 interface.



Now we have achieved publishing the public ip on the WAN1 interface and we can configure a server behind the DMZ port with a public ip.

You will also need to create IP rules to allow traffic from the server and in to the server, an example can be found below on how to allow all outbound traffoc and only allow inbound icmp.

